





Catalogue 2022 / 2023

Welcome to our comprehensive catalogue which showcases the full range of products offered by MAK Distribution Ltd.

We pride ourselves on our excellent reputation for providing top quality products and excellent customer service. We are completely dedicated to total customer satisfaction and our enthusiastic service team are always happy to help.

With a wealth of experience and knowledge we are recognised as one of the UK's leading distributors of kitchen components supplying the UK Kitchen trade.

MAK Distribution is ideally placed in a central distribution network with close links to major motorways. We offer nationwide delivery to your specified address. Alternatively you can call and collect and whilst here meet the team and have a look at our showroom and presentation area showcasing our kitchen ranges.

• Close to M18 Junction 4 (2 miles) • Robin Hood Airport (11 miles) • Doncaster Train Station (4 miles).

Delivery

- To guarantee a next day delivery, please place orders before 12.00pm the day prior to your designated delivery day as shown on the map.
- Orders with a value of over £200 net can be guaranteed no delivery charges.
- Wherever possible we will deliver on our MAK Distribution vehicles.
- Some areas may be subject to additional delivery charges.
- Scotland 3 day courier service available.

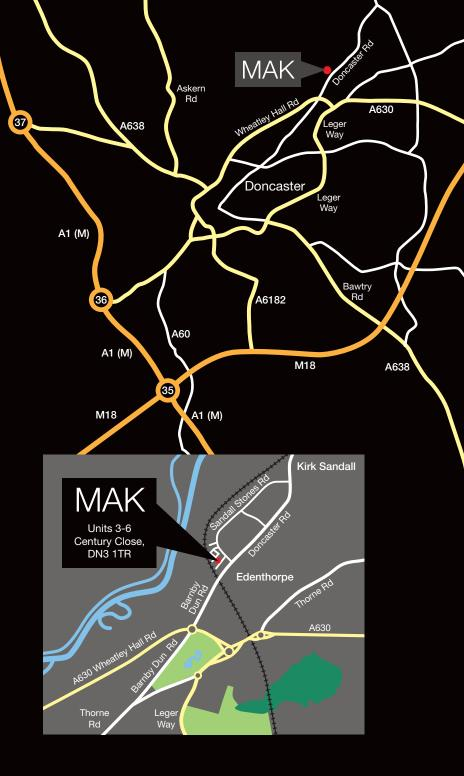
MAK Distribution have developed a fantastic reputation for our professional delivery service. We aim to deliver our products using our own fleet of vehicles as quickly and efficiently wherever possible.

We also offer an overnight courier service with the most competitive delivery charges.

Delivery dates and prices are subject to change. For any further information please contact the sales office on: **01302 888744**

MAK Distribution Ltd

Units 3-6 Century Close, Kirk Sandall Industrial Estate, Doncaster, South Yorkshire, DN3 1TR T: 01302 888744 F: 01302 888687 E: sales@makdistribution.co.uk www.makdistribution.co.uk



Index

Doors	4-49
Door Collections at a Glance	4-9
Langold	10-12
Jazi	13-23
Urbani	24-32
Eastwood	33-35
Hayton	36-38
Westwood	39-40
Gainsborough	41-43
Vermuyden	44-46
Glebe	47-49

The Colour Studio

50-80

52-71

72-80

The Timber Colour Studio The Matt Colour Studio

Worktops	81-102
Timber Worktops MAKStone Worktops	81 82-102
Sinks & Taps	103-117
Handles	118-119
Accessories	120-122
Storage Solutions	123-135
Carcases	136-139
Hettich	140-143
Misc Fitting	144-145
Technical Information	146-152

Langold. 18mm with 80mm frame. Painted Solid MDF – No V Groove.












Langold Matt Anthracite

Langold Matt Dust Grey Page 12

Langold Matt Light Grey

Langold Matt Silver Grey Page 11

Langold Matt Smoke Blue Page 10



Langold Matt White Page 12



Langold Paint to Order Pages 50-80

Jazi Handleless. 22mm Lacquered.





Urbani Slab. 18mm Lacquered.



Eastwood. Solid Timber Shaker. 20mm.



Hayton. 20mm with 83mm frame. Solid timber – No V Groove – Beading on inside of frame.



Westwood. Solid Timber Shaker. 20mm.



Gainsborough. Solid Timber In-Frame Effect. 20mm.





nsborough Dust Grey Page 42



Gainsborough Light Grey Page 43



Gainsborough Paint to Order Pages 50-80

Vermuyden. Solid Timber. 22mm.



Glebe. Solid Timber Raised Centre Panel. 20mm.



Glebe Alabaster Page 47



Glebe Natutral Page 48



Glebe Dust Grey Page 49



Glebe Light Grey Page 49



Glebe Paint to Order

Langold

Langold Smoke Blue

Langold Smoke Blue: Egger: U507 Smoke Blue.

For technical reasons colours shown may not be an exact representation of the actual product. Please ask for a sample before ordering.

Langold Silver Grey

Langold Silver Grey: Egger: U765 Silver Grey

For technical reasons colours shown may not be an exact representation of the actual product. Please ask for a sample before ordering.

112

EEE

Langold Matt White and Dust Grey

00

EE

1 5

Langold White and Dust Grey: Egger: W980 Platinum White and U732 Dust Grey. For technical reasons colours shown may not be an exact representation of the actual product. Please ask for a sample before ordering.

For technical reasons colours shown may not be an exact representation of the actual product. Please ask for a sample before ordering.

Jazi Gloss Alabaster Jazi Alabaster. Egger: U104 Alabaster.

Jazi

For technical reasons colours shown may not be an exact representation of the actual product. Please ask for a sample before ordering.

• • • • •

Jazi Gloss Dust Grey

CALCULAR STATES

Jazi Dust Grey. Egger: U732 Dust Grey

11111 o

No. 23

Jazi Gloss Anthracite

9

STREET BURGER

1

KARAMETER TO REPORT OF THE PROPERTY OF THE PROPERTY

• • max • •

ETTER

600

Jazi Anthracite: Egger: U961 Graphite Grey.

For technical reasons colours shown may not be an exact representation of the actual product. Please ask for a sample before ordering.

Jazi Gloss Cashmere

Jazi Cashmere. Egger: U702 Cashmere.

For technical reasons colours shown may not be an exact representation of the actual product. Please ask for a sample before ordering.

Jazi Gloss Ivory

THE OWNER

· • • • • • • • • • •

For technical reasons colours shown may not be an exact representation of the actual product. Please ask for a sample before ordering.

144.2. MALL 2020

Jazi Gloss Light Grey

日日にあ

Jazi Light Grey. Egger: U708 Light Grey.

For technical reasons colours shown may not be an exact representation of the actual product. Please ask for a sample before ordering.

100 12 . and . Wil and

4.1

Jazi Gloss Silver Grey Jazi Silver Grey: Egger: U708 Light Grey. 0

9

E-REAL ET

0

0

For technical reasons colours shown may not be an exact representation of the actual product. Please ask for a sample before ordering.

For technical reasons colours shown may not be an exact representation of the actual product. Please ask for a sample before ordering. STREET CHARLES STREET STREET

Jazi Matt Dust Grey

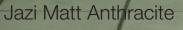
Jazi Dust Grey: Egger: U732 Dust Grey.

.

Jazi Gloss White

Jazi White. Egger: W980 Platinum White. Worktop: Adriatic.

For technical reasons colours shown may not be an exact representation of the actual product. Please ask for a sample before ordering.



Jazi Matt Anthracite. Egger: U961 Graphite Grey.

For technical reasons colours shown may not be an exact representation of the actual product. Please ask for a sample before ordering. 21

Jazi Matt White

····

Jazi White. Egger: W980 Platinum White.

For technical reasons colours shown may not be an exact representation of the actual product. Please ask for a sample before ordering. Jazi larder door solution.



Urbani Matt Dust Grey

Urbani Matt Dust Grey. Egger: U732 Matt Dust Grey.

For technical reasons colours shown may not be an exact representation of the actual product. Please ask for a sample before ordering.

Urbani Gloss Anthracite

Urbani Anthracite. Egger: U961 Graphite Grey.

TH

- Post

For technical reasons colours shown may not be an exact representation of the actual product Please ask for a sample before ordering.

00 = 00

A MARTIN STATISTICS

THE REPORT OF THE PARTY OF THE

Urbani Gloss Cashmere

Urbani Gloss Cashmere Egger: U702 Cashmere.

For technical reasons colours shown that not be an exact representation of the actual product. Please ask for a sample before ordering.

Urbani Gloss Light Grey Urbani Light Grey. Egger: U708 Light Grey.

Q

For technical reasons colours shown may not be an exact representation of the actual product. Please ask for a sample before ordering.

Urbani Gloss Silver Grey Urbani Silver Grey. Egger: U708 Light Grey.

HILDOLL

For technical reasons colours shown may not be an exact representation of the actual product. Please ask for a sample before ordering.

10

00 - 00

-

-

-

Urbani Gloss White

Urbani White. Egger: W980 Platinum White. Plinth: Stainless Steel.

For technical reasons colours shown may not be an exact representation of the actual product. Please ask for a sample before ordering.

00 - 00



Urbani Matt Anthracite

Urbani Matt Anthracite. Egger: U961 Graphite Grey.

For technical reasons colours shown may not be an exact representation of the actual product. Please ask for a sample before ordering.

Urbani Matt Silver Grey

For technical reasons colours shown may not be an exact representation of the actual product. Please ask for a sample before ordering.

Urbani Matt White

Urbani Matt White. Egger: W980 Platinum White.

Annual The Contract of Contrac

For technical reasons colours shown may not be an exact representation of the actual product. Please ask for a sample before ordering.

00 - 00



Eastwood Light Grey

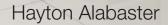
Eastwood Light Grey. U708 Light Grey.

For technical reasons colours shown may not be an exact representation of the actual product. Please ask for a sample before ordering.

Eastwood Dust Grey

Eastwood Light Grey. Egger: U732 Dust Grey.

For technical reasons colours shown may not be an exact representation of the actual product. Please ask for a sample before ordering.



0

0

Hayton

1

0

0

-

0

0

-

0

Hayton Alabaster: Egger: U104.

For technical reasons colours shown may not be an exact representation of the actual product. Please ask for a sample before ordering.

-

0

20

O

0

0

B

.

0 205 0

0

GI HOR

C.B.

For technical reasons colours shown may not be an exact representation of the actual product. Please ask for a sample before ordering.

-

Hayton Light Grey and Dust Grey

Hayton Light Grey and Dust Grey: Egger: U708 and U732.

R

0 200 0

Hayton Painted

Featured colour: Purbeck Stone and Pleat taken from the Matt Colour Studio.

-

For technical reasons colours shown may not be an exact representation of the actual product. Please ask for a sample before ordering.

-

D

9 28 9

Westwood



Westwood Ivory

For technical reasons colours shown may not be an exact representation of the actual product. Please ask for a sample before ordering.

.

.

1 . ALL . I

.

For technical reasons colours shown may not be an exact representation of the actual product. Please ask for a sample before ordering.

L'INCOMENTAL AND THE

No. of Street, No. of Street, St

Westwood Natural

Westwood Natural. Egger: H3368 Natural Lancaster Oak.

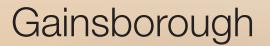
0.0.000

MAN SAM

Set By

ALCONTRACTOR S

A A A A



「日本」

and the second

and the second

SI

o — o

a the

Gainsborough Alabaster

Gainsborough Alabaster. Egger: U104 Alabaster.

For technical reasons colours shown may not be an exact representation of the actual product. Please ask for a sample before ordering.

Pares 1

Chelone 6

OF PARTY OF

For technical reasons colours shown may not be an exact representation of the actual product.
Please ask for a sample before ordering.

Gainsborough Dust Grey. Gainsborough Dust Grey. Egger: U732 Dust Grey.


Gainsborough Light Grey

Gainsborough Dust Grey. Egger: U708 Light Grey.

For technical reasons colours shown may not be an exact representation of the actual product. Please ask for a sample before ordering.

(GROTERS STREET)

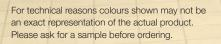
SUS FL



Vermuyden Cream

For technical reasons colours shown may not be an exact representation of the actual product. Please ask for a sample before ordering.

44



STOCKED BUT

0000

The Mark

e

e south

Non-

a man da

Vermuyden Oak

10 = 20 22 = 20

Vermuyden Oak. Egger: H3368 Natural Lancaster Oak.

Vermuyden Light Grey and Dust Grey

For technical reasons colours shown may not be an exact representation of the actual product. Please ask for a sample before ordering.

Glebe Alabaster

Glebe

0 011

122

UINC

11 111 1111

-

OU

1111

Glebe Alabaster. Egger: U104 Alabaster.

For technical reasons colours shown may not be an exact representation of the actual product. Please ask for a sample before ordering.

.....

Glebe Natural Oak

11

-

Glebe Natural Oak. Egger: H3368 Natural Lancaster Oak.

1111

2

herclean

For technical reasons colours shown may not be an exact representation of the actual product. Please ask for a sample before ordering.

H

The Alertha

For technical reasons colours shown may not be an exact representation of the actual product. Please ask for a sample before ordering.

全等等

UINI

11 11 111

1111

Glebe Dust Grey and Light Grey

Glebe Dust Grey and Light Grey: Egger: U732 and U708.

1111

The Colour Studio

Bespoke Painted Kitchen Collection

With our bespoke colour palette we bring you a unique colour collection that will complement and suit any kitchen space.

Choose from 52 matt colours compatible with timber and matt colour doors.

All Timber and Matt Colour studio bespoke painted orders are on a 10 day lead time.

The Colour Studio Door Options

In addition to the 52 colours shown below, we are able to paint doors in any colour of your choice.

Colour Collection



The Colour Studio Door Options





.

.

EU? A

Eastwood Timber Painted

Featured colour: Alaska Blue taken from the Timber Colour Studio.

Eastwood Timber Painted

Featured colour: Portabella Stone taken from the Timber Colour Studio.



Eastwood Timber Painted Featured colour: Ghost Grey taken from the Timber Colour Studio. 1-1 A

T-date

....

Mar Real

Eastwood Timber Painted

0

Featured colour: Purbeck Stone taken from the Timber Colour Studio.

0

0

Children all got

Eastwood Timber Painted

and the state of the second of the second se

=0

Featured colours: Carbonite and White taken from the Timber Colour Studio.

.

0

0

Eastwood Timber Painted

Featured colour: Bone China Blue taken from the Timber Colour Studio.

Eastwood Timber Painted

44

ed colours: Admiral and Pale Powder nation taken from the Timber Colour Studio.

Gainsborough Timber Painted Featured colour: Sage Green taken from the Timber Colour Studio.

0

120

0

1

 \odot

0.0.

Gainsborough Timber Painted

T

0'0' = '0'0

and here.

Featured colour: Dakar taken from the Timber Colour Studio.

2.

Gainsborough Timber Painted

Featured colour: Putty taken from the Timber Colour Studio

Gainsborough Timber Painted

T

Featured colour: Shell taken from the Timber Colour Studio.

Glebe Timber Painted

-

1101)

-

Featured colour: Lumina Grey, Carbonite and White taken from the Timber Colour Studio.

UUU

11111

UUU

nor

e

Glebe Timber Painted

Featured colour: Celestial Blue taken from the Timber Colour Studio.





0

0

Glebe Timber Painted

Featured colour: Moss Green taken from the Timber Colour Studio.



Glebe Timber Painted

arcutat

100

Featured colour: Light Grey taken from the Timber Colour Studio.

Vermuyden Timber Painted

4

Featured colours: Vortex and Hague Blue combination taken from the Timber Colour Studio.

Notes:

0

St. Ko

Vermuyden Timber Painted

Featured colour: White taken from the Timber Colour Studio.

<u>A</u> A

0

2

Vermuyden Timber Painted

Featured colour: Middleton Pink taken from the Timber Colour Studio.



The Matt Colour Studio



Langold Matt Painted

Featured colour: Stiff Key Blue taken from the Matt Colour Studio.

Jazi Matt Painted

00

Featured colour: Periwinkle taken from the Matt Colour Studio.

Jazi Matt Painted

1.5

H.

we want the second s

Featured colour: Alabaster taken from the Matt Colour Studio.

States and and

a state in

-

2 9





Urbani Matt Painted

(CHINER HARDING HARDIN

24

Featured colour: Moss Green taken from the Matt Colour Studio.

-

,, = , , ,

-

新作



.....

:::

100

10 - M

78

0

*

And the state of the

0

0

0

D

00

0

0' 🚥 '0'0

0

Featured colour: Ghost Grey taken from the Matt Colour Studio.

CHART REAL PROPERTY

Urbani Matt Painted

H CC CC H

Featured colour: Carbonite taken from the Matt Colour Studio.

and the second s

....

an and a second second second second



Timber Worktops

Solid timber worktops bring a natural beauty into your kitchen. Timber worktops are both aesthetically pleasing and bring a unique character to your kitchen design. With their timeless look and tactile feel, our wooden worktops create a beautiful individual statement in both traditional and contemporary environments.

We contribute to the World Wildlife Fund and we are committed to conserving the environment. With this philosophy in mind, we have decided against supplying timbers which generate environmental problems with their harvesting and so we do not sell any African timbers. All our wooden worktops are purchased with particular attention to ensuring that the timber is from an environmentally sustainable source.

Wood has a natural defence against bacteria and is considered to be the most hygienic of all kitchen work surfaces.


Our timber worktops are constructed with solid staves and, if correctly installed, will give a lifetime of trouble-free use.

Finger Jointed Worktops



Oak

The first choice for those looking for durability, strength and classic traditional elegance. Natural and quintessentially English



MAKStone

10

Res

2

AL ||

MAKStone is a decorative range of solid surface worktops.

Each colour has been carefully selected to complement kitchens, bathrooms, wet rooms and utility rooms.

Exceptionally practical, with the aesthetic looks of natural stone, marble and quartz, combined with the convenience and consistency of a solid acrylic product.


The lack of batching issues and seamless joins make MAKStone;

- Stylish
- Durable
- Hygienic
- Low maintenance
- Waterproof

Adriatic A stunning new colour for the UK. A solid sea blue worktop for a modern kitchen.

Capella Subtle and Charming. White background with free-flowing cloud formations.









For technical reasons colours shown may not be an exact representation of the actual product and there may be variations along the length of the worktop.

Worktops are best finished to a 'soft sheen'. If a 'high gloss' finish is used then this will require more care and maintenance – darker colours are more susceptible to surface scratches.

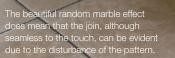
The full effect of the marbling on; Capella, Castor, Mimosa and Mizar can only be fully appreciated from a larger sample.

Adriatic

A stunning new colour for the UK.

A solid sea blue worktop for a modern kitchen.





EEE

14 1 1 4 A

Subtle and Charming.

Capella

White background with free-flowing cloud formations.

Castor

Elegant and Stylish.

Silver grey background with darker marble variations.





Etna

The future of Acrylic worktops.

Solid Dark Grey.

Gemini

White with a difference.

A creamy white background with subtle graining.








Hadar

Cool and Contemporary.

Creamy white background with a white snowstorm effect.



Unique and Bold.

Mid/dark grey spun background with multiple reflective flecks.







Effortless Elegance.

Creamy background with coppery multiple marble dapples.

Timeless Classic.

Light grey background with sporadic marble pattern in a darker grey.



Mizar





Luxurious and Durable.

Black background with subtle white marbling. Finally a black worktop that conceals scratches.

Odessa

The future of Acrylic worktops.

Solid Light Grey.







The future of Acrylic worktops.

Solid Mid Grey.

Rana

Chic and Sophisticated.

Less is More. Plain white.





Sirius

Opulent and Decadent. Recreate the look of a beautiful mirror fleck quartz finish.

White background with reflective highlights.

99

lagus

Distinctive and Versatile.

Light grey background with decorative opaque feature.





Sleek and Serene.

<u>lega</u>

Creamy white background with overall translucent characteristics.

Volga

Stylishly Simple.

Concrete inspired background with complementing speckles.





Stainless Steel Inset Sinks

Kona

Single Bowl Product Code: SNKKD100



Features

- Overall Dimensions: 860 x 500mm
 Bowl depth: 185mm
- Minimum Base Unit: 450mm
- Includes waste and overflow
- Lifetime guarantee

Kona

Single Bowl Product Code: SNKKD100L



Features

- Overall Dimensions: 965 x 500mm
 Bowl depth: 185mm
- Minimum Base Unit: 500mm
- Includes waste and overflow
- Lifetime guarantee

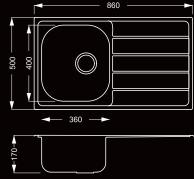


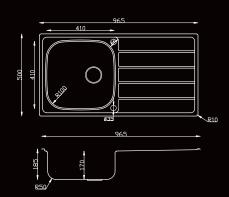
Single Bowl with Half Bowl Product Code: SNKKD150

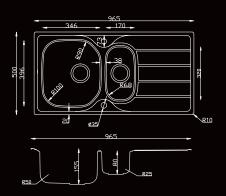


Features

- Overall Dimensions: 965 x 500mm
 Bowl depth: 155mm
- Minimum Base Unit: 600mm
- Includes waste and overflow
- Lifetime guarantee







Granite Inset Sinks

Turin

Granite Single Bowl

Black | Product Code: SNKTD100LBL White I Product Code: SNKTD100LWH Graphite Grey I Product Code: SNKTD100LGRA



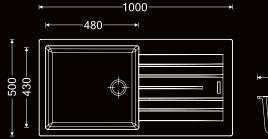


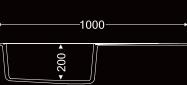
Black

arapinte are

Features

- Overall Dimensions: 1000 x 500mm
- Bowl Depth: 195mm
- Minimum Base Unit: 600mm
- Includes: waste and overflow
- Lifetime guarantee






Turin

Granite Single Bowl with Half Bowl

Black | Product Code: SNKTD150BL White I Product Code: SNKTD150LWH Graphite Grey I Product Code: SNKTD150LGRA



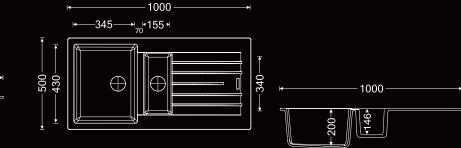




Black

Features

- Overall Dimensions: 1000 x 500mm
- Bowl Depth: 195mm
- Minimum Base Unit: 600mm
- Includes: waste and overflow
- Lifetime guarantee



Stainless Steel Undermount Sinks

Classic

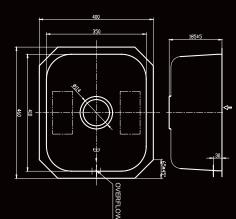
Medium Bowl Product Code: SNKUM1006



Features

- Dimensions: 380 x 440mm
- Bowl Depth: 190mm
- Min Base Unit: 450mm
- Includes waste
- Lifetime guarantee

Please note the sink dimensions are OVERALL DIMENSIONS



Classic

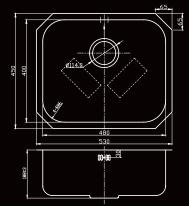
Large Bowl Product Code: SNKUM1009



Features

- Dimensions: 530 x 450mm
- Bowl Depth: 191mm
- Min Base Unit: 600mm
- Includes waste & overflow
- Lifetime guarantee

Please note the sink dimensions are OVERALL DIMENSIONS



Classic

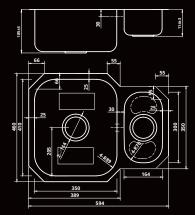
Single Bowl with Half Bowl Product Code: SNKUM0001



Features

- Dimensions: 595 x 460mm
- Bowl Depth: 188mm
- Min Base Unit: 600mm
- Includes waste & overflow
- Lifetime guarantee

Please note the sink dimensions are OVERALL DIMENSIONS



Rhombus

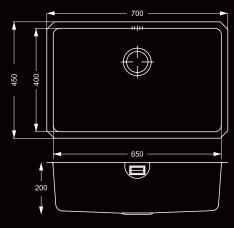
Single Bowl Product Code: SNKUM1025



Features

- Dimensions: 700 x 450mm
- Bowl Depth: 200mm
- Min Base Unit: 800mm
- Radius 25
- Includes waste and overflow
- Lifetime guarantee

Please note the sink dimensions are OVERALL DIMENSIONS



Rhombus

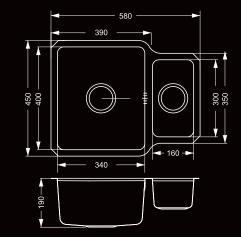
Single Bowl with Half Bowl Product Code: SNKUM2501



Features

- Dimensions: 580 x 450mm
- Bowl Depth: 190mm
- Min Base Unit: 600mm
- Radius 25
- Includes waste and overflow
- Lifetime guarantee

Please note the sink dimensions are OVERALL DIMENSIONS



Rhombus

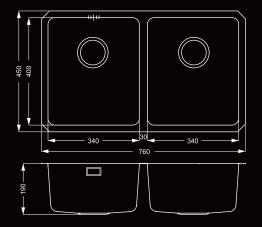
Double Bowl Product Code: SNKUM2502



Features

- Dimensions: 760 x 450mm
- Bowl Depth: 190mm
- Min Base Unit: 800mm
- Radius 25
- Includes waste and overflow
- Lifetime guarantee

Please note the sink dimensions are OVERALL DIMENSIONS



Stainless Steel Undermount Sinks

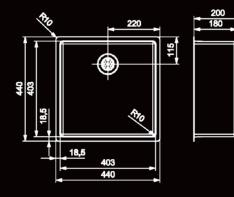
New Hampshire

40x40 Bowl Product Code: SNKNY40X40



Features

- Overall Dimensions: 440 x 440mm
- Bowl depth: 200mm
- Minimum Base Unit: 450mm
- Includes waste and overflow
- Lifetime guarantee



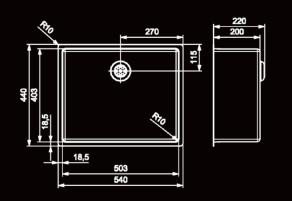
New Hampshire

50x40 Bowl Product Code: SNKNY50X40



Features

- Overall Dimensions: 540 x 440mm
- Bowl depth: 220mm
- Minimum Base Unit: 600mm
- Includes waste and overflow
- Lifetime guarantee



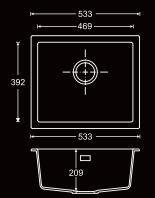
New Hampshire

Granite Inset or Undermount Bowl Product Code: SNKNY60 BL / WH / GRA



Features

- Overall Dimensions: 533 x 392mm
- Bowl depth: 209mm
- Minimum Base Unit: 600mm, waste disposal compatible
- Can be used as inset or undermount sink
- 80% Quartz content
- Includes waste, overflow and plumbing kit
- Lifetime guarantee



Ceramic Inset Sinks

Ceramic

Single Bowl Product Code: CERAMIC1.0

Ceramic

Single Bowl with Half Bowl Product Code: CERAMIC1.5

Belfast


Single Bowl Product Code: BELFAST

Our ceramic sinks are hand crafted from ceramic fireclay with a hardwearing

non-porous surface that offers excellent resistance to chemicals, detergents and heat.

Belfast

Double Bowl Product Code: DBELFAST



Features

- Overall Dimensions: 1000 x 500mm
- Bowl depth: 222mm
- Minimum Base Unit: 600mm
- Includes waste and overflow
- Lifetime guarantee



- Overall Dimensions: 1000 x 500mm
- Bowl depth: 222mm

Features

- Minimum Base Unit: 600mm
- Includes waste and overflow
- Lifetime guarantee



Features

- Overall Dimensions: 595 x 455 x 255mm
- Bowl depth: 270mm
- Minimum Base Unit: 600mm

595

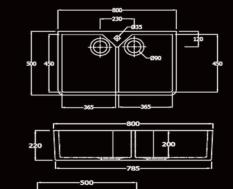
- Lifetime guarantee

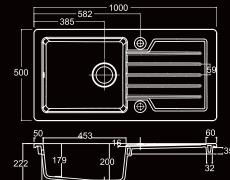


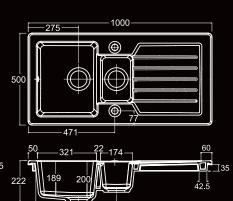
Features

55

- Overall Dimensions: 800 x 500 x 220mm
- Bowl depth: 220mm
- Minimum Base Unit: 800mm
- Includes wastes
- Lifetime guarantee







- Includes wastes

Undermount Sinks and Matching Tap

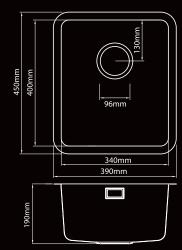
Just

Gun Metal Single Bowl Product Code: SNKUMGM



Features

- Overall Dimensions: 450 x 390mm
- Bowl depth: 190mm
- PVD (Physical Vapour Deposition)
- Includes waste and overflow
- Lifetime guarantee



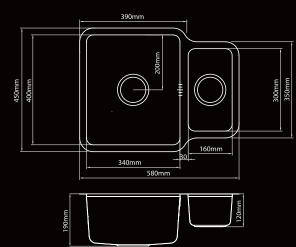
Just

Gun Metal Single Bowl and Half Bowl Product Code: SNKUM1.5GM



Features

- Overall Dimensions: 580 x 450mm
- Bowl depth: 190mm
- PVD (Physical Vapour Deposition)
- Includes waste and overflow
- Lifetime guarantee



Just

Quarter Turn Gun Metal Tap Product Code: TAPJUSTGM



Features

- Dimensions: 375x 134 x 225mm
- Min Pressure: 0.5 bar
- Tap hole diameter: 35mm
- Lifetime guarantee*

* Excluding tap o-rings and valves which feature a 1 year guarantee

Traditional Taps

Provencale

Quarter Turn Gold Effect Tap Product Code: TAPPROVENCALE



Features

- Dimensions: 405 x 220 x 332mm
- Min Pressure: 0.5 bar
- Tap hole diameter: 35mm
- Lifetime guarantee*

* Excluding tap o-rings and valves which feature a 1 year guarantee

French Classic

Antique Copper Effect Tap Product Code: TAPFCLASSIC



Features

- Dimensions: 255 x 215 x 190mm
- Min Pressure: 0.5 bar
- Tap hole diameter: 35mm
- Lifetime guarantee*

* Excluding tap o-rings and valves which feature a 1 year guarantee

Marseille

Quarter Turn Chrome Tap Product Code: TAPMARSEILLE



Features

- Dimensions: 363 x 174 x 193mm
- Min Pressure: 0.5 bar
- Tap hole diameter: 35mm
- Lifetime guarantee*
- * Excluding tap o-rings and valves which feature a 1 year guarantee

Flow

Single Lever Chrome Tap Product Code: TAPFLOW

Como

Single Lever Chrome Tap Product Code: TAPCOMO

Ascot

Single Lever Chrome Tap Product Code: TAPASCOT

Rumba

Quarter Turn Chrome Tap Product Code: TAPRUMBA



Features

- Dimensions: 322 x 200 x 55mm
- Min Pressure: 0.5 bar
- Tap hole diameter: 35mm
- Lifetime guarantee*

* Excluding tap o-rings and valves which feature a 1 year guarantee



Features

- Dimensions: 140 x 239 x 44mm
- Min Pressure: 0.5 bar
- Tap hole diameter: 35mm
- Lifetime guarantee*

* Excluding tap o-rings and valves which feature a 1 year guarantee



Features

- Dimensions: 260 x 198 x 123mm
- Min Pressure: 0.5 bar
- Tap hole diameter: 35mm
- Lifetime guarantee*

* Excluding tap o-rings and valves which feature a 1 year guarantee



Features

- Dimensions: 380 x 230 x 140mm
- Min Pressure: 0.5 bar
- Tap hole diameter: 35mm
- Lifetime guarantee*

^{*} Excluding tap o-rings and valves which feature a 1 year guarantee

Shuffle

Single Lever Chrome Tap Product Code: TAPSHUFFLECH

Shuffle

Single Lever Brushed Nickel Tap Product Code: TAPSHUFFLEBN Palazzo Pull Out Single Lever Chrome Tap

Product Code: TAPPALAZZOCH

Palazzo Pull Out

Single Lever Brushed Nickel Tap Product Code: TAPPALAZZOBN







Features

- Dimensions: 336 x 205 x 315mm
- Min Pressure: 0.5 bar
- Tap hole diameter: 35mm
- Lifetime guarantee*

* Excluding tap o-rings and valves which feature a 1 year guarantee

Features

- Dimensions: 336 x 205 x 315mm
- Min Pressure: 0.5 bar
- Tap hole diameter: 35mm
- Lifetime guarantee*

* Excluding tap o-rings and valves which feature a 1 year guarantee

Features

- Dimensions: 400 x 228 x 265mm
- Min Pressure: 0.5 bar
- Tap hole diameter: 35mm
- Lifetime guarantee*

* Excluding tap o-rings and valves which feature a 1 year guarantee



- Dimensions: 400 x 228 x 265mm
- Min Pressure: 0.5 bar
- Tap hole diameter: 35mm
- Lifetime guarantee*

* Excluding tap o-rings and valves which feature a 1 year guarantee

Groove Pull Out Twist Pull Out Twist Pull Out

Product Code: TAPGROOVE





Quarter Turn Chrome Tap Single Lever Chrome Tap Product Code: TAPTWIST

Single Lever Chrome and Black Tap Product Code: TAPTWISTCHB



Features

- Dimensions: 350 x 230 x 105mm
- Min Pressure: 0.5 bar
- Tap hole diameter: 35mm

* Excluding tap o-rings and valves which feature a 1 year guarantee

Features

Vibe

Quarter Turn Chrome Tap

Product Code: TAPVIBE

- Dimensions: 389 x 195 x 140mm
- Min Pressure: 0.5 bar
- Tap hole diameter: 35mm
- Lifetime guarantee*

* Excluding tap o-rings and valves which feature a 1 year guarantee

Cobre

Quarter Turn Copper Effect Tap Product Code: TAPCOBRE



Features

- Dimensions: 376 x 194 x 266mm
- Min Pressure: 0.5 bar
- Tap hole diameter: 35mm
- Lifetime guarantee*

* Excluding tap o-rings and valves which feature a 1 year guarantee

Features

- Dimensions: 490 x 190 x 145mm
- Min Pressure: 0.5 bar
- Tap hole diameter: 35mm
- Lifetime guarantee*

* Excluding tap o-rings and valves which feature a 1 year guarantee

Features Dimensions:

- 350 x 230 x 105mm
- Min Pressure: 0.5 bar
- Tap hole diameter: 35mm
- Lifetime guarantee*

* Excluding tap o-rings and valves which feature a 1 year guarantee

- Lifetime guarantee*

Star Buy Taps

3 in 1 Boiling Hot Water Tap

Quarter Turn Tap Chrome | Product Code: SBTAPBWCH Black | Product Code: SBTAPBWBL

Features

- Dimensions:
 358 x 160 x 235mm
- Min Pressure: 0.5 bar
- Tap hole diameter: 35mm
- Lifetime guarantee*

* Excluding tap o-rings and valves which feature a 1 year guarantee



6



Matt Black

Star Buy Taps

Teramo

Single Lever Chrome Tap Product Code: SBTAPTERAMO

Tivoli

Single Lever Chrome Tap Product Code: SBTAPTIVOLI



Features

- Dimensions:
 115 x 94 x 235mm
- Min Pressure: 0.5 bar
- Tap hole diameter: 35mm
- Lifetime guarantee*

* Excluding tap o-rings and valves which feature a 1 year guarantee

Features

- Dimensions:
 371 x 83 x 220mm
- Min Pressure: 0.5 bar
- Tap hole diameter: 35mm
- Lifetime guarantee*
- * Excluding tap o-rings and valves which feature a 1 year guarantee

Adria

Quarter Turn Tap Chrome | Product Code: SBTAPADRIACH Black | Product Code: SBTAPADRIABL



Features

- Dimensions: 359.50 x 130 x 180mm
- Min Pressure: 0.5 bar
- Tap hole diameter: 35mm
- Lifetime guarantee*

* Excluding tap o-rings and valves which feature a 1 year guarantee



Star Buy Sinks

Comite

Single Bowl

Matt Black | Product Code: SBSNKCOM1.0BL Matt White I Product Code: SBSNKCOM1.0 Grey I Product Code: SBSNKCOM1.0

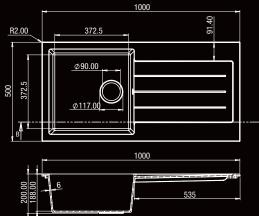




Matt Black

Features

- Overall Dimensions: 1000 x 500mm
- Bowl Depth: 195mm
- Minimum Base Unit: 600mm
- Includes: waste and overflow
- Lifetime guarantee





Comite

Single Bowl with Half Bowl

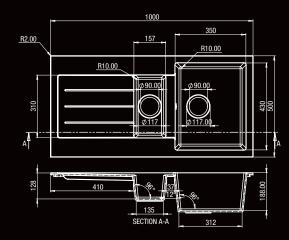
Matt Black | Product Code: SBSNKCOM1.5 Matt White I Product Code: SBSNKCOM1.5WH Grey I Product Code: SBSNKCOM1.5GR



Matt Black

Features

- Overall Dimensions: 1000 x 500mm
- Bowl Depth: 195mm
- Minimum Base Unit: 600mm
- Includes: waste and overflow
- Lifetime guarantee







Grey

Door handles

A complete range of handles in a variety of designs to complement both contemporary and classical kitchens. Choose from a selection of finishes including: Chrome, Nickel Plated, Stainless Steel, Antique, Pewter and Decorative and Oak.

10082/192SS 10150/96SS 10001/128NP 10083/128SS 10156/160SS 10175/128SS BH225 - BH1145SS BL173 - BL1125/SS BR143/SS BR168 - BR360SS CH171SS CRYST40D BW156 - BW364/SS CD176SS CRYST29D

Various handles available in different sizes.

Door handles

A complete range of handles in a variety of designs to complement both contemporary and classical kitchens. Choose from a selection of finishes including: Chrome, Nickel Plated, Stainless Steel, Antique, Pewter and Decorative and Oak.

Various handles available in different sizes.





Kitchen Extractors

A range of cooker hoods which vary in terms of aesthetics, extraction and style. Available in both stainless steel or glass finishes. A range of ducting and vents are available - please see our price list for details.



EX600C

- 600mm Curved glass chimney
- Stainless steel and glass
- Electronic push controls complete with halogen bulbs and aluminium filters
- 3 Speed extraction to max 600 cubic metres per hour

Kitchen Extractors

A range of cooker hoods which vary in terms of aesthetics, extraction and style. Available in both stainless steel or glass finishes. A range of ducting and vents are available - please see our price list for details.



EX900C

- 900mm Curved glass chimney
- Stainless steel and glass
- Electronic push controls complete with halogen bulbs and aluminium filters
- 3 Speed extraction to max 600 cubic metres per hour

EX600

- 600mm Stainless steel chimney
- Stainless steel
- Electronic push controls complete with halogen bulbs and aluminium filters
- 3 Speed extraction to max 600 cubic metres per hour

EX900

- 900mm Stainless steel chimney
- Stainless steel
- Electronic push controls complete with halogen bulbs and aluminium filters
- 3 Speed extraction to max 600 cubic metres per hour



Pop Up Sockets



Code: MAKPORT USB

- 3 UK sockets
- Silver cover and collar
- On and off switch
- Power Ssupply cable
- Installed in a 100mm dia hole.
- 2 x 5V DC USB ports



Code: MAKPORT

- 3 UK sockets
- Silver cover & collar
- On and off switch
- Power supply cable
- 13A, 240V
- Installed in a 100mm dia hole
- Best value option







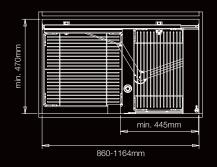
Plus (Flat Bar) Style

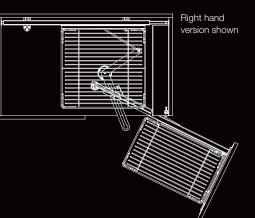
Magic Corner

Magic Corner Unit.

Features: Self-opening and soft-closing.

Options: Chrome baskets.





Code	Description	Min Carcase size	Loading
MCUSCL	Magic corner, 860x450mm, silver/chrome baskets, left hand	860x470x580mm	15kg for front, 20kg for corner pullout
MCUSCR	Magic corner, 860x450mm, silver/chrome baskets, right hand	860x470x580mm	15kg for front, 20kg for corner pullout

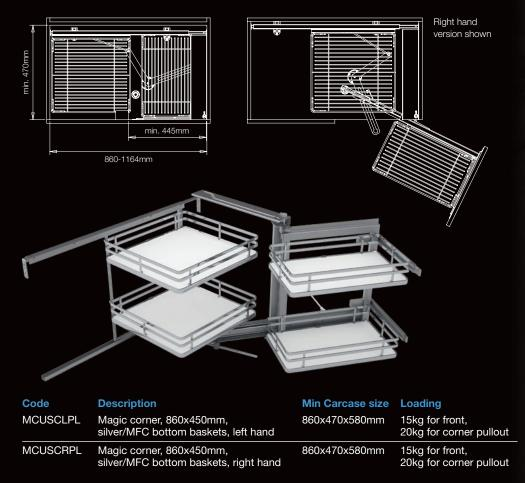


Magic Corner Plus



Infinity Plus Magic Corner Unit.

Features: Pull-out mechanism for corner cabinet, with soft opening-closing and 4 solid base baskets. Left or right hand. Melamine base with flat bar design.

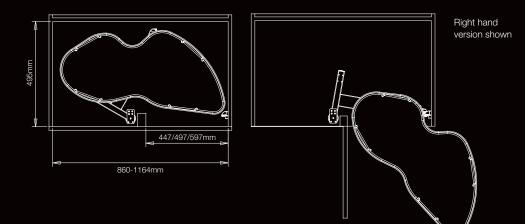


Note: Carcase sizes given are internal dimensions in width x depth x height

Nuvola Pullout

Nuvola Pullout.

- Features: Soft-closing option available as extra.
- **Options:** MFC baskets. 450mm, 500mm & 600mm versions available.



Code	Description	Min Carcase size	Loading
NUV450L	Nuvola, 450mm door, left hand	864x495x600mm	20kg per shelf, 40kg per unit
NUV450R	Nuvola, 450mm door, right hand	864x495x600mm	20kg per shelf, 40kg per unit
NUV500L	Nuvola, 500mm door, left hand	964x495x600mm	20kg per shelf, 40kg per unit
NUV500R	Nuvola, 500mm door, right hand	964x495x600mm	20kg per shelf, 40kg per unit
NUV600L	Nuvola, 600mm door, left hand	964x495x600mm	20kg per shelf, 40kg per unit
NUV600R	Nuvola, 600mm door, right hand	964x495x600mm	20kg per shelf, 40kg per unit
NUVSOFT	Soft close for Nuvola		







Atira Larder Stack

The drawer system InnoTech Atira makes a feature of its edges and corners and in doing so offers individual potential for creativity.

- 2 drawer side profile heights: Standard and Pan
- Colour: Anthracite
- Quadro runner systems
- Sensys zero protrusion hinge 165 degrees
- Reliable quality and ease of use
- Endless options to create a simple but stylish storage solution
- Available in 300mm, 400mm, 500mm and 600mm widths



Larder Pullout

Larder Pullout.

Features:	Self-opening and soft-closing. Full extension.
	Height adjustable: between 1880mm and 2175mm
	5 baskets (additional baskets available).

Options: Chrome baskets, MFC baskets.

Code	Description	Min Carcase size	Loading
LF300SC	Larder pullout, 300mm, silver / 5 chrome baskets	250x455x1880-2175mm	90kg
LF400SC	Larder pullout, 400mm, silver / 5 chrome baskets	350x455x1880-2175mm	90kg
LF450SC	Larder pullout, 450mm, silver / 5 chrome baskets	400x455x1880-2175mm	90kg
LF500SC	Larder pullout, 500mm, silver / 5 chrome baskets	450x455x1880-2175mm	90kg
LF600SC	Larder pullout, 600mm, silver / 5 chrome baskets	550x455x1880-2175mm	90kg

Larder Pullout Plus



Infinity Plus Larder Pullout.

Features:Soft-closing. Full extension.Height adjustable: between 1880mm and 2175mm.5 baskets (additional baskets available).

Options: MFC baskets.



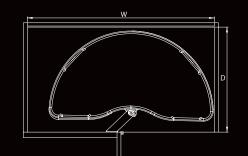
Code	Description	Min Carcase size	Loading
LF300SMPL	Larder pullout, 300mm, silver / 5 MFC bottom baskets	250x455x1880-2175mm	120kg
LF400SMPL	Larder pullout, 400mm, silver / 5 MFC bottom baskets	350x455x1880-2175mm	120kg
LF450SMPL	Larder pullout, 450mm, silver / 5 MFC bottom baskets	400x455x1880-2175mm	120kg
LF500SMPL	Larder pullout, 500mm, silver / 5 MFC bottom baskets	450x455x1880-2175mm	120kg
LF600SMPL	Larder pullout, 600mm, silver / 5 MFC bottom baskets	550x455x1880-2175mm	120kg





Wire Carousel Infinity Plus.

Features: Half-Moon solid base shelves for corner cabinet. 2 hand opening shelves.



CodeDescriptionMin Carcase sizeLoadingWC180PL½ carousel760x390x450mm15kg

3/4 Carousel



Wire Carousel Infinity Plus.

Features:

Rotating system with 2 solid base baskets, 900x900mm corner base unit.

Code	Description	Min Carcase size	Loading
WC270PL	³ ⁄4 carousel	800x800x700mm	20kg



Duetto Pullout

Duetto Pullout.

Self opening and soft-closing. 6 baskets. Features: Reversible and can be doubled up to make a 'Chef's Pantry'. Universal - can be used right or left handed. **Options:** Chrome baskets.

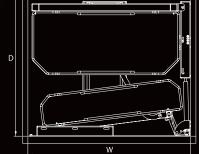
Loading Capacity: 20kg front baskets, 50kg rear baskets.

Code	Description	Min Carcase size	Loading
DP450C	Duetto pullout, 450mm, chrome baskets	410x470x1800mm	20kg for small shelves, 50kg for large shelves
DP500C	Duetto pullout, 500mm, chrome baskets	460x470x1800mm	20kg for small shelves, 50kg for large shelves
DP600C	Duetto pullout, 600mm, chrome baskets	560x470x1800mm	20kg for small shelves, 50kg for large shelves

Duetto Pullout Plus



Pull-out tandem dispenser, short (universal), with Features: soft opening-closing and solid base baskets.



Code	Description	Min Carcase size	Loading
DP450PL/1215	Duetto pullout, 450mm silver/MFC bottom baskets	410x470x1215mm	20kg for small shelves, 50kg for large shelves
DP500PL/1215	Duetto pullout, 500mm silver/MFC bottom baskets	460x470x1215mm	20kg for small shelves, 50kg for large shelves
DP600PL/1215	Duetto pullout, 600mm silver/MFC bottom baskets	560x470x1215mm	20kg for small shelves, 50kg for large shelves

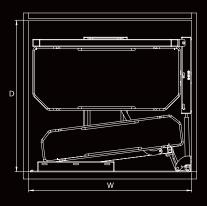






Duetto Pullout Plus

Features: Pull-out tandem dispenser, tall (universal), with soft opening-closing and 12 solid base baskets.





Code	Description	Min Carcase size	Loading
DP450G PL	Duetto pullout, 450mm silver/ MFC bottom baskets	410x470x1800mm	20kg for small shelves, 50kg for large shelves
DP500G PL	Duetto pullout, 500mm silver/ MFC bottom baskets	460x470x1800mm	20kg for small shelves, 50kg for large shelves
DP600G PL	Duetto pullout, 600mm silver/ MFC bottom baskets	560x470x1800mm	20kg for small shelves, 50kg for large shelves



Pan Drawer and Base Unit Pullouts

Pan Drawer and Base Unit Pullout.

	Features:	Soft closing. Full extension.
--	-----------	-------------------------------

Options: Chrome baskets.



Pan drawer pullout

Base unit pullout

out

Pan drawer pullout

Code	Description	Min Carcase size	Loading
PD300C	Pan drawer with full extension, 300mm	264x455mm	30kg
PD400C	Pan drawer with full extension, 400mm	364x455mm	30kg
PD500C	Pan drawer with full extension, 500mm	464x455mm	30kg
PD600C	Pan drawer with full extension, 600mm	564x455mm	30kg
BU300C	Base unit pullout with full extension, soft close, 300mm, chrome	264x455mm	30kg
BU400C	Base unit pullout with full extension, soft close, 400mm, chrome	364x455mm	30kg
BU500C	Base unit pullout with full extension, soft close, 500mm, chrome	464x455mm	30kg
BU600C	Base unit pullout with full extension, soft close, 600mm, chrome	564x455mm	30kg



Base unit pullout



200mm Base Unit Plus

Infinity Plus 200mm Base Unit Pullout

Features: Soft closing, full extension.

CodeDescriptionBP200PL200mm, base pullout

Min Carcase size 160x450x520mm

Loading 30kg



150mm Base Unit

150mm Base Unit Pullout		
Features:	Soft-closing. Full extension.	
Options:	Chrome shelves, partitioned version, towel rail version.	

CodeDescriptionBP150C150mm, pullout, chrome

Min Carcase sizeLoading110x450x520mm10kg



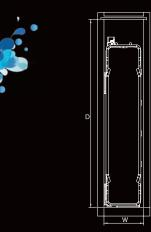
150mm Base Unit Plus

Infinity Plus 150mm Base Unit Pullout Features: Soft-closing. Full extension.

CodeDescriptionBP150PL150mm, pullout, chrome

Min Carcase sizeome110x450x520mm

Loading 20kg



Waste Bins

Quadrifoglio Waste Bin.

Features: Soft closing. Full extension.

Code	Description	Min Carcase size	Loading
QUSBIN	Quadrifoglio, 600mm, under-sink bin	564x455x405mm	36 litres
QCB300	Quadrifoglio, 300mm, "cargo" bin, Anthracite	264x505x560mm	35 litres
QCB300/2B	Quadrifoglio, 300mm, "cargo" bin, 2 bins, Anthracite	264x505x560mm	35 litres
QCB400	Quadrifoglio, 400mm, "cargo" bin, 2 bins, Anthracite	364x505x560mm	35 litres
QCB450	Quadrifoglio, 450mm, "cargo" bin, 2 bins, Anthracite	364x505x560mm	35 litres
QCB500	Quadrifoglio, 500mm, "cargo" bin, 2 bins, Anthracite	464x505x560mm	70 litres
QCB600	Quadrifoglio, 600mm, "cargo" bin, 2 bins, Anthracite	564x505x560mm	85 litres









Features

- 28 different colour options available.
- Colour matched 2mm pvc lipping on all visible edges (not on corner units).
- All Carcases are supplied with solid backs.
 18mm on base units and 8mm on wall units.
- Made to order on a 7–10 working day delivery time (excluding holidays).
- Cam and dowel construction for easy assembly.
- All units supplied complete with Hettich Sensys 110° Integrated Self-Closing Hinges as standard *
- Base units 560mm deep with 47mm service gap.
- Please refer to the price list for our full range of options
- Wall units supplied with Universal Adjustable Concealed Cabinet hangers.
- Drawer units supplied with Hettich Silver Atira Soft-Closing Drawers complete with matching steel back.
- Base units supplied with 150mm adjustable legs.
- Special sizes and bespoke service available to order.
- Excellent Quality at highly competitive prices.
- * note that a 165° hinge with soft close option can be specified but these are chargeable as an extra item.



Carcase colour matrix

Egger options – woodgrain



Egger options – uni-colour



For technical reasons colours shown may not be an exact representation of the actual product. Please ask for a sample before ordering.

Hettich

The Hettich brand is synonymous throughout the world with quality, innovation and reliability.

ALLIA

Hettich

Sensys

Now there's a hinge where form and function are a perfect match: Sensys. Doors close silently, moved gently by an invisible force. With this exclusive self-closing function, plus integrated damping, Sensys delivers a luxury closing experience. Innovation at its best: award-winning design plus perfect functionality means Hettich can offer the perfect hinge with a full range of applications and plate options.

Currently the only hinge technology available where all hinge options are available as soft-close

- Integrated damping element
- Silence, design and emotion
- Door closes automatically from 35°

Easy to fit

• Sensys is easy to fit and easy to adjust

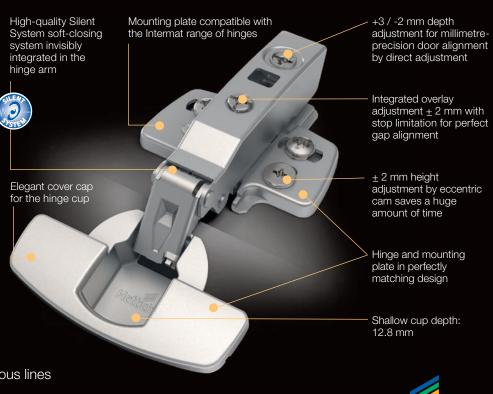
Clean and elegant looking

• Sensys has an elegant and contemporary look with simple and harmonious lines

Meets all customer expectations for outstanding design and quality

The Sensys hinge family includes products for all popular door mounting options. See price list for options.





Hettich

Atira

Completing kitchen ranges at the right level of specification and quality. Giving the market genuine choice, whilst keeping production and inventory lean. This is the Atira drawer system. Numerous options, but just one drawer side panel. Flexibility meets efficiency.

Atira Platform concept

• Economic mark of distinction

470mm Standard depth drawer system to maximise UK cabinet depths

• Also available in 260mm depth for dresser units

Multi choice of widths available

• Steel rear panel in standard widths

Multi choice of materials gives extra differentiation to customer

- Steel sides
- DesignSide, steel TopSide and railing available
- Drawer sides available in Silver as standard
- 4 options for pan drawers

Multi choice of soft close runners available

- Integrated soft close
- 30 kg, 50 kg and 70 kg available from stock
- Stainless Steel ball bearings used for long life
- Runners tested to 80,000 open/close movements

Durable, scratch resistant drawer sides

- Powder coating
- Smooth finish

Easy to clean

- Ease of assembly and adjustment
- Rapid assembly to save time
- Thumbwheel adjustment of front panel height saves time when fitting
- Easy removal and re-connection of drawer fronts

German engineering at its best

• Offering something that little bit different









Atira Drawer Accessories

Atira Internal Drawer Fronts.

- Available from 300mm-1200mm width
- Available in standard silver and frosted glass.

Atira Cutlery Tray

• Available from 300mm-1150mm width, silver

Atira Professional Cutlery Tray

- Available from 300mm-1200mm width, silver with dividing elements.
- Additional dividers available as an option

Assembly aids for Innotech Drawer Systems



Drawer Marker



Drilling Jig for Hinges









Blum AVENTOS HK

AVENTOS HK components are easy to assemble. Once the lift mechanism has been precisely adjusted to the weight and size of the front, AVENTOS HK will open, close and hold with reliable ease. What's more, AVENTOS HK needs no hinges. Lever arms are closed so there are no projecting parts.

AVENTOS HK - State-of-the-art stay lifts

International design juries have praised the visual result, and pros appreciate AVENTOS HK as a convenient lift system for mid wall units. The Aventos HK stay lift needs little space – even above fitted cabinets, e.g. above refrigerators.

Programme

AVENTOS HK stands for a manageable programme and a wide range of planning options.

- Cabinet heights up to 600 mm
- Cabinet widths up to 1800 mm

- Can be used with cornice
- Use with any style of door
- Available in light, medium, heavy, and extra heavy duty depending on weight of door
- Lift mechanisms and front fixing brackets can be used symmetrically

Easyfit Hinge System

The Easy Fit hinge is a system allowing a standard kitchen fascia to be installed over a freestanding washing machine, tumble dryer or similar appliance. Intended for a 647mm wide door fascia up to 22mm thick. Can be mounted left or right hand. White coated steel.

The East Fit hinge comes with full installation instructions. The Fittings pack contains:

- 1 x 6mm mild steel angle
- 6 x combi screws (4x30)
- 1 x plastic stopper block

- 2 x Face Frame Hinges
- 2 x countersunk carcasse screws (4x 30)





Blum AVENTOS HF

AVENTOS HF for Quality of Motion and Freedom of Design

AVENTOS HF is Blum's award winning fitting system for bi-fold fronts. The system provides endless possibilities in planning design with little installation effort. Aventos HF offers direct access, ease of use and freedom of movement.

- Suitable for cabinet 480 1040mm high and up to 1800mm wide.
- The Aventos HF is suitable for wooden and aluminium framed fronts
- Aventos HF is designed for quick and easy assembly with just a few tools. The lift mechanism can be adjusted with a cordless screwdriver to achieve optimal function.
- Aventos HF will open, stop and close with reliable ease.

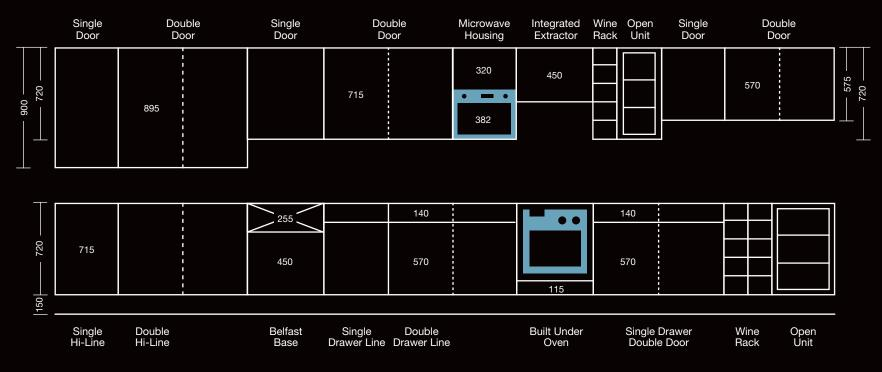
Parts required per Unit:

- 1 x Lift Mechanism Set.
- 1 x Lever Arm Set.
- 1 x Pair of front fixing brackets.
- 1 x cover cap set.

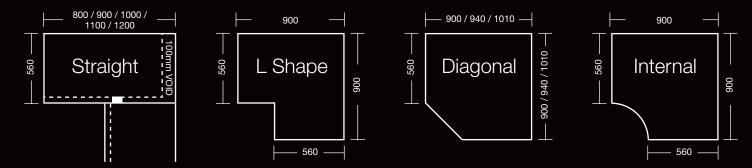
To Calculate the correct power factor multiply your cabinet height (mm) by the door weight including handles (KG)



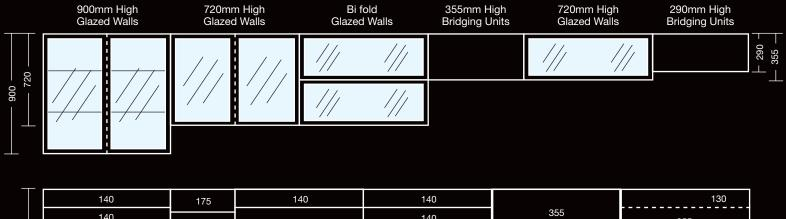
Base Units and Wall Units



Base Corner Units

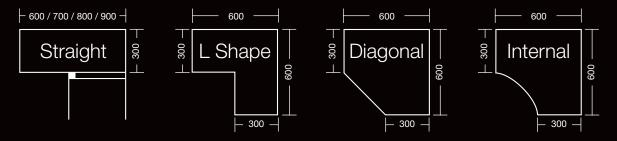


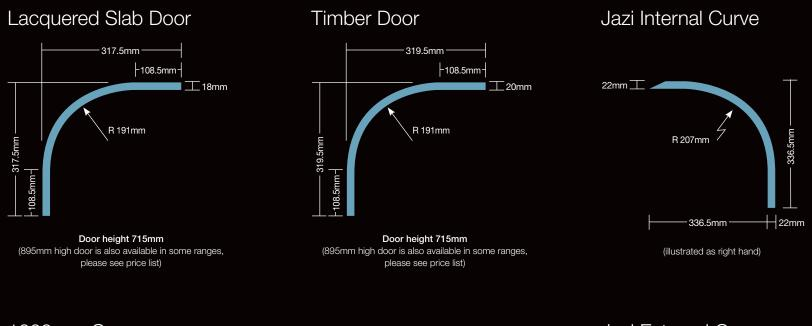
Drawer Packs and Feature Units



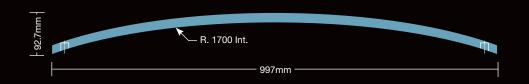
	5 Drawer Pack	4 Drawer Pack	3 Drawer Pack	3+1 Drawer Pack	2 Drawer Pack	2 Drawer Pack with One Internal Drawer
150						
	140	175	283	283	000	333
	140	175			355	355
720	140		283	140		
	140	175	283	140	355	355
	140	175	140	140		130

Wall Corner Units

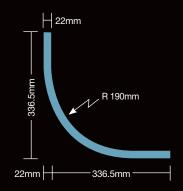




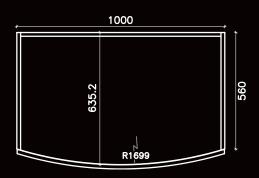
1000mm Curve

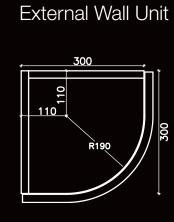


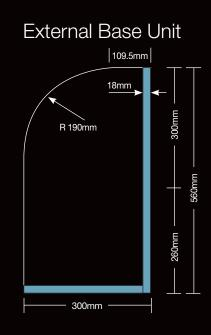
Jazi External Curve



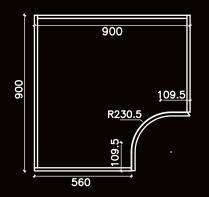
Bow Front Base Unit



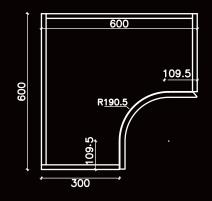




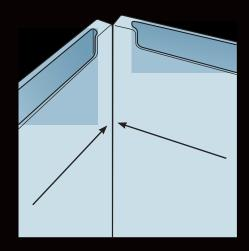
Internal Base Unit



Internal Wall Unit



Jazi Corner Solution



Aperture Sizes

Priory frame

Door

Height

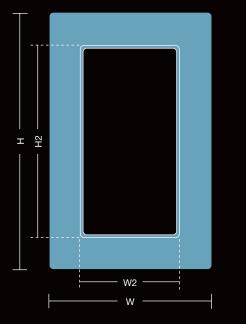
(H)

895mm

715mm

715mm

355mm



Door

Width

(W)

497mm

497mm

397mm

497mm

Aperture

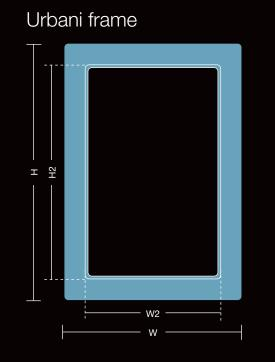
Height

(H2)

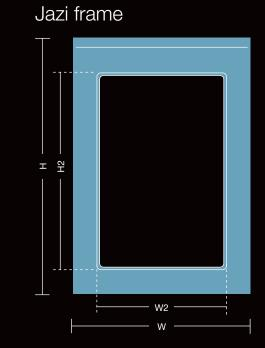
724mm 544mm

544mm

497mm



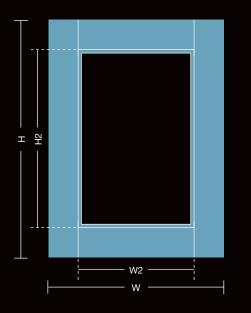
Aperture Width (W2)	Door Height (H)	Door Width (W)	Aperture Height (H2)	Aperture Width (W2)
326mm	895mm	497mm	777mm	379mm
326mm	715mm	597mm	597mm	479mm
226mm	715mm	497mm	597mm	379mm
326mm	715mm	397mm	597mm	279mm
	355mm	497mm	237mm	379mm



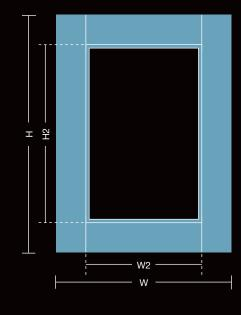
Door Height (H)	Door Width (W)	Aperture Height (H2)	Aperture Width (W2)
895mm	497mm	727mm	354mm
715mm	497mm	547mm	354mm
715mm	397mm	547mm	254mm
355mm	997mm	187mm	854mm
355mm	797mm	187mm	654mm
355mm	597mm	187mm	454mm
355mm	497mm	187mm	354mm

Aperture Sizes

Hayton frame



Westwood/Eastwood frame

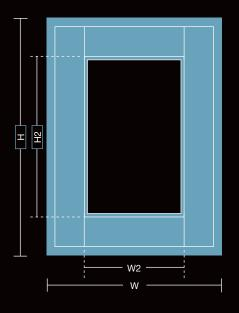


Door	Door	Aperture	Aperture
Height	Width	Height	Width
(H)	(W)	(H2)	(W2)
355mm	496mm	209mm	350mm
355mm	996mm	209mm	450mm
715mm	396mm	569mm	250mm
715mm	496mm	569mm	350mm
715mm	596mm	569mm	450mm

Door Height (H) 355mm	Door Width (W) 496mm	Aperture Height (H2) 162mm	Aperture Width (W2) 300mm*
355mm	996mm	162mm	800mm*
715mm	396mm	522mm	200mm
715mm	496mm	522mm	300mm
715mm	596mm	522mm	400mm
895mm	496mm	702mm	300mm
1065mm	496mm	872mm	300mm

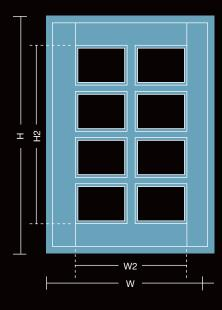
*Size not available in Eastwood

Aperture Sizes Gainsborough frame



Door Height (H) 355mm	Door Width (W) 496mm	Aperture Height (H2) 135mm	Aperture Width (W2) 276mm
355mm	996mm	135mm	776mm
715mm	396mm	495mm	176mm
715mm	496mm	495mm	276mm
715mm	596mm	495mm	376mm
895mm	496mm	675mm	276mm
1065mm	496mm	845mm	276mm

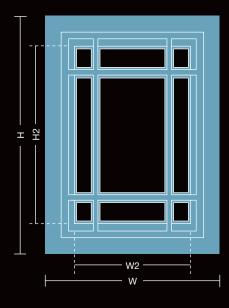
Gainsborough frame with grille



Door	Door	Aperture	Aperture
Height	Width	Height	Width
(H)	(W)	(H2)	(W2)
715mm	496mm	495mm	276mm
895mm	496mm	675mm	276mm
1065mm	496mm	845mm	276mm

715 x 496mm has a 3 x 2 grille. 895 x 496mm and 1065 x 496mm have a 4 x 2 grille (as shown).

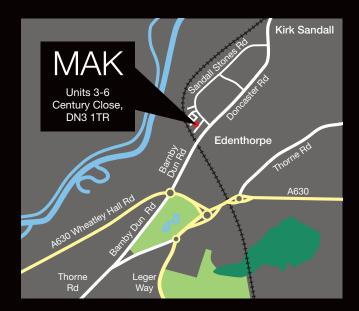
Glebe frame



Door Height (H) 355mm	Door Width (W) 496mm	Aperture Height (H2) 170mm	Aperture Width (W2) 312mm
355mm	996mm	170mm	812mm
715mm	396mm	530mm	212mm
715mm	496mm	530mm	312mm
715mm	596mm	530mm	412mm
895mm	496mm	710mm	312mm
1065mm	496mm	880mm	312mm

MAK Distribution is ideally placed in a central distribution network with close links to major motorways. We offer nationwide delivery to your specified address. Alternatively you can call and collect and whilst here meet the team and have a look at our showroom and presentation area showcasing our kitchen ranges.

- Close to M18 Junction 4 (2 miles)
- Robin Hood Airport (11 miles)
- Doncaster Train Station (4 miles).





MAK Distribution Ltd

Units 3-6 Century Close, Kirk Sandall Industrial Estate, Doncaster, South Yorkshire, DN3 1TR

T: 01302 888744 F: 01302 888687 E: sales@makdistribution.co.uk www.makdistribution.co.uk



www.makdistribution.co.uk